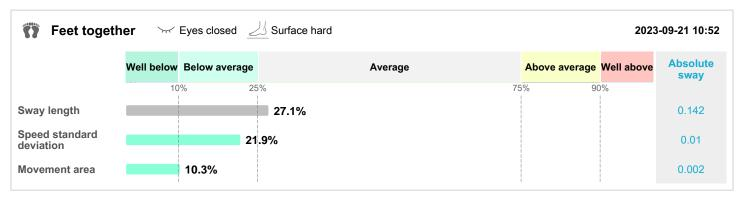
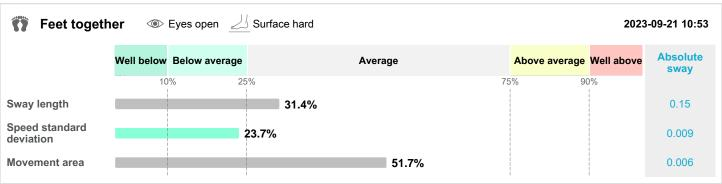
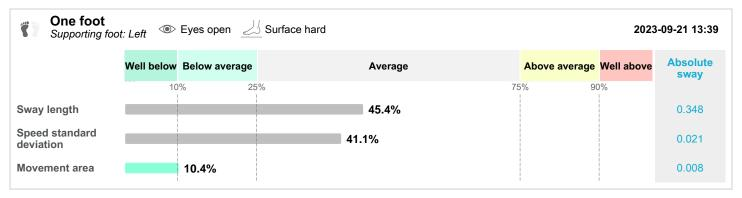
Postural sway test Powered by CAINONE

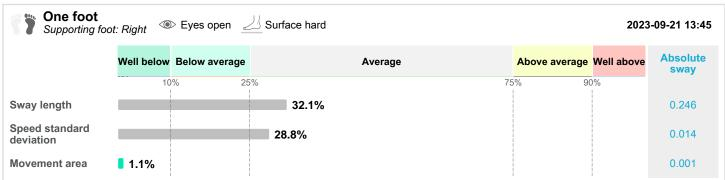


Emma Demo Social Security Number 123456, Gender female, Height 165.0 cm









Result interpretations

- Well above (< 10%)
- Your result is well above average. This means that it is much better compared to the average person's values.
- Above average (10%-25%)
- Your result is above average which means that it is somewhat better compared to the average person's values.
- Average (25%-75%)
- Your result is average. This means that it is in line with the average person's values.
- Below average (75%-90%)
- Your result is below average which means that it is somewhat weaker compared to the average person's values.
- Well below (> 90%)
- Your result is well below average which means that it is much weaker compared to the average person's values.